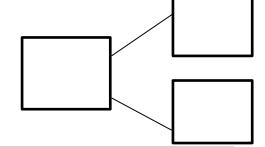
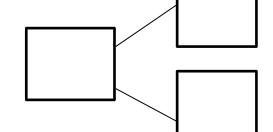


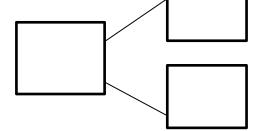
Complete the part part	ا م	· · · - <del>- ·</del> · - · · · · · · · · · · · · · · · ·		£:
Complete the part part	whole models for the	eauations Compin	e the parts to	tina the whole
complete the part part	Witte to the decis joi the	equations. Commont	c tite paires to	juica cite witeste.

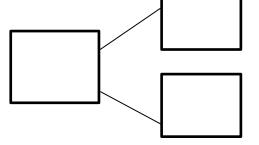
$$12 + 4 =$$



$$13 + 3 =$$







Circle the equation that is incorrect.



$$15 + 4 = 19$$

$$17 + 3 = 19$$

$$11 + 3 = 14$$

Explain how you know

Fill in the missing number

$$18 + _{---} = 20$$

? — Answer

Deepening Task:

addition using a part part whole model.

Where have I gone wrong?



$$13 + 4 = 16$$

16 13

My answer is 17.

I added 6 to the number I started with. What was my number?